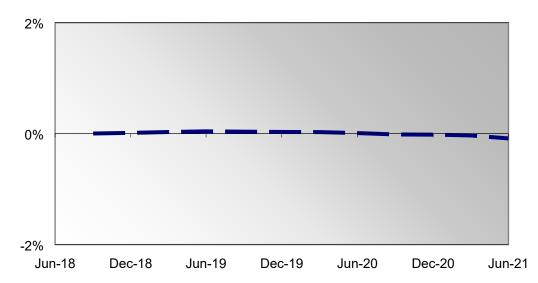
# Review of Investment Performance for the Quarter to 30th June 2021

- 1. Somerset County Council (Passive Global Equity)
- 1.1 The remainder (£0.4m) of this fund was liquidated during the quarter.
- 2. <u>Brunel LGIM (Passive Global Equity)</u>
- 2.1 The performance for the quarter to 30th June 2021 is summarised in the following table:

Quarter to 30 June 2021				
	Performance			
Value as		<b>Fund for</b>	<b>Benchmark</b>	<b>Relative to</b>
at 30 June	quarter for quarter Benchmark			
£m		%	%	%
733.0	Global equities	7.5	7.5	+0.0

2.2 The LGIM passive fund matched the performance of the benchmark for the quarter. Absolute performance was strongly positive.

**Brunel (LGIM) performance Vs Benchmark** 



2.4 The table below shows annualised performance over a range of time periods:

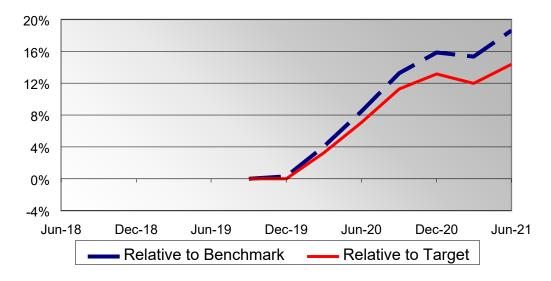
	Fund % p.a.	Benchmark % p.a.	Relative to Benchmark % p.a.
1 year 3 years	25.0	25.1	-0.1
3 years	Initial investment in July 2018		

- 3. <u>Brunel (Global High Alpha Equity)</u>
- 3.1 The performance for the quarter to 30th June 2021 is summarised in the following table:

Quarter to 30 June 2021				
		Performance		
Value as		Fund for	Benchmark	Relative to
at 30 June	quarter for quarter Benchmark			
£m		%	%	%
394.5	Global equities	9.3	7.8	+1.5

- 3.2 The Brunel Global High Alpha portfolio is managed by a combination of Alliance Bernstein, Baillie Gifford, Fiera Capital, Harris Associates and Royal London Asset Management.
- 3.3 The fund outperformed during the quarter. Absolute returns were strongly positive.
- 3.4 The Brunel GHA Fund's target is to outperform the benchmark by an annualised return of 2%-3% over continuous three to five-year periods after fees have been deducted. The graph below shows performance against 2%.

#### **Brunel performance Vs Benchmark & Target**



3.5 The table below shows annualised performance over a range of time periods:

	Fund % p.a.	Benchmark % p.a.	Relative to Benchmark % p.a.
1 year	32.2	24.9	+7.3
1 year 3 years	Initial investment in November 2019		

- 4. <u>Aberdeen Standard Investments (UK Equities)</u>
- 4.1 The performance for the quarter to 30th June 2021 is summarised in the following table:

Quarter to 30 June 2021					
		Performance			
Value as		Fund for	<b>Benchmark</b>	Relative to	
at 30 June		quarter for quarter Benchmark			
£m		%	%	%	
14.6	UK	12.4	5.6	+6.8	

- 4.2 The transfer of the majority of this mandate to the equivalent Brunel offering took place in November 2018. The residual holding is in a smaller companies fund and will be used as a source of cash as necessary.
- 4.3 Aberdeen Standard had an excellent quarter relative to their benchmark. Absolute returns were strongly positive. Smaller companies significantly outperformed during the quarter, and the Aberdeen Standard fund outperformed the smaller companies' benchmark.

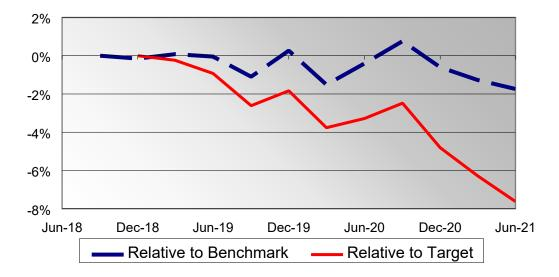
# 5. Brunel (UK Equities)

5.1 The performance for the quarter to 30th June 2021 is summarised in the following table:

Quarter to 30 June 2021				
		Performance		
Value as		Fund for	<b>Benchmark</b>	<b>Relative to</b>
at 30 June		quarter for quarter Benchmark		
£m		%	%	%
473.8	UK	5.2	5.5	-0.3

- The Brunel UK portfolio is managed by a combination of Invesco and Baillie Gifford.
- 5.3 The portfolio underperformed the benchmark during the quarter. Absolute performance was strongly positive.
- The Brunel UK Fund's target is to outperform the benchmark by an annualised return of 2% over continuous three to five-year periods after fees have been deducted.

#### **Brunel performance Vs Benchmark & Target**



5.5 The table below shows annualised performance over a range of time periods:

	Fund % p.a.	Benchmark % p.a.	Relative to Benchmark % p.a.
1 year	20.1	21.4	-1.3
1 year 3 years	Initial investment in November 2018		

- 6. <u>Brunel (Global Smaller Companies Equity</u>
- The performance for the quarter to 30th June 2021 is summarised in the following table:

Quarter to 30 June 2021				
		Performance		
Value as	Fund for Benchmark Relative to			<b>Relative to</b>
at 30 June	quarter for quarter Benchmark			
£m		%	%	%
196.3	Smaller Companies	6.1	4.8	+1.3

- The Brunel Smaller Companies Market portfolio is managed by a combination of Montanaro Asset Management, American Century and Kempen Capital Management.
- The portfolio outperformed the benchmark during the quarter. Absolute performance was strongly positive.

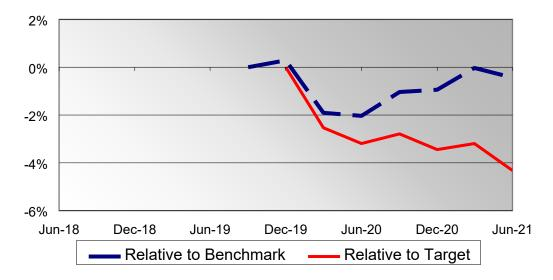
# 7. <u>Brunel (Emerging Market Equity)</u>

7.1 The performance for the quarter to 30th June 2021 is summarised in the following table:

Quarter to 30 June 2021				
	Performance			
Value as		<b>Fund for</b>	Benchmark	Relative to
at 30 June	quarter for quarter Benchmark			
£m		%	%	%
127.7	<b>Emerging Market</b>	4.6	4.9	-0.3

- 7.2 The Brunel Emerging Market portfolio is managed by a combination of Genesis Investment Management, Wellington Management and Investec Asset Management.
- 7.3 The Brunel portfolio underperformed during the quarter. Absolute performance was strongly positive.
- 7.4 The Brunel Emerging Market Fund's target is to outperform the benchmark by an annualised return of 2%-3% over continuous three to five-year periods after fees have been deducted. The graph below shows performance against 2%.

#### **Brunel performance Vs Benchmark & Target**



7.5 The table below shows annualised performance over a range of time periods:

	Fund % p.a.	Benchmark % p.a.	Relative to Benchmark % p.a.
1 year	28.2	26.0	+2.1
1 year 3 years	Initial investment in November 2018		

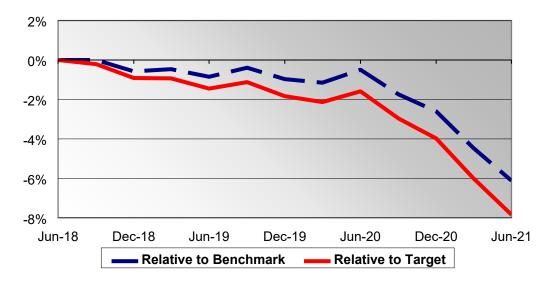
- 8. Aberdeen Standard Investments (Fixed Interest)
- 8.1 The fund was moved into a transition account during May. Some assets remained in transition at the end of the quarter. The Brunel passive Gilt fund, Passive index linked fund and Multi-Asset Credit fund were initiated in June.
- 9. <u>LaSalle/Brunel (Property Fund of Funds)</u>
- 9.1 The performance for the quarter to 30th June 2021 is summarised in the following table:

	Quarter to 30 June 2021				
		Performance			
Value as		Fund for	<b>Benchmark</b>	Relative to	
at 30 June		quarter	for quarter	Benchmark	
£m		%	%	%	
189.8	UK Property	3.1	3.8	-0.7	
0.0	<b>European Property</b>				
26.8	Cash				
216.6	Total	2.6	3.8	-1.2	

9.2 Management of the property portfolio moved from LaSalle to Brunel on 1st November 2020. Unlike other asset classes Brunel simply took over management with no underlying change in holdings. Going forward performance records will report the full history of this portfolio.

9.3 Brunel's target is to outperform the benchmark by an annualised return of 0.5% over continuous three-year periods after all fees have been deducted.

LaSalle/Brunel Performance Vs Benchmark & Target



9.4 The table below shows annualised performance over a range of time periods:

	Fund % p.a.	Benchmark % p.a.	Relative to Benchmark % p.a.
1 year	3.2	8.5	-5.3
3 years	1.1	3.0	-1.9
5 years	3.2	4.9	-1.7
10 years	5.1	6.8	-1.6

## 10. Neuberger Berman (Global Private Equity)

10.1 The performance for the quarter to 30th June 2021 is summarised in the following table:

Quarter to 30 June 2021					
		Performance			
Value as		Fund for	<b>Benchmark</b>	<b>Relative to</b>	
at 30 June		quarter	for quarter	<b>Benchmark</b>	
£m		%	%	%	
77.7	<b>Private Equity</b>	10.9	0.0	+10.9	

- The return indicated above is significantly affected by currency movements, specifically the change in the value of the US dollar against GBP.
- There is a delay in the reporting of returns on private equity of about a quarter and this needs to be considered when looking at returns on individual funds.
- The 2010 fund continues to make good progress. The underlying return on this fund for the quarter, excluding currency movements, was 1.9%. This fund is due to wind up within the next year or so.
- The Neuberger Berman Crossroads XX fund is also making good progress. The underlying return on this fund for the quarter, excluding currency movements, was 15.6%.
- The Crossroads XXI fund is also making good progress. The underlying return on this fund for the quarter, excluding currency movements, was 13.1%.
- 10.7 The Crossroads XXII fund is still very young. The return for the quarter, excluding currency movements, was 10.3%.

10.8 The table below shows annualised performance over a range of time periods, unlike in the table above a broad global equity index has been used as the benchmark as over long time periods this is more appropriate:

	Fund % p.a.	Benchmark % p.a.	Relative to Benchmark % p.a.
1 year	32.8	25.1	+7.7
3 years	20.4	13.7	+6.7
5 years	16.4	14.7	+1.7
10 years	14.7	12.8	+1.9

## 11. <u>Brunel (Global private equity)</u>

11.1 The performance for the quarter to 30th June 2021 is summarised in the following table:

Quarter to 30 June 2021					
		Performance			
Value as		Fund for	<b>Benchmark</b>	<b>Relative to</b>	
at 30 June		quarter	for quarter	<b>Benchmark</b>	
£m		%	%	%	
1.0	Private Equity	-1.5	0.0	-1.5	

Brunel have invested in a number of private equity funds on the Fund's behalf and a small amount of money has been drawn. The portfolio is still very immature.

## 12. South West Ventures Fund

12.1 The fund continues to make reasonable progress.

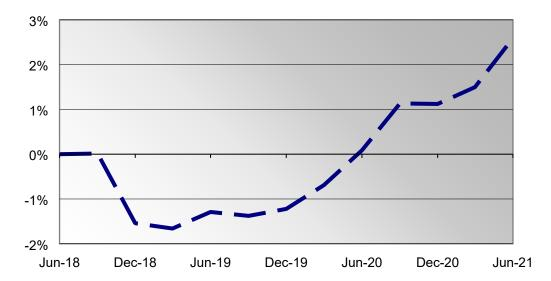
# 13. <u>Combined Fund</u>

13.1 The performance for the quarter to 30th June 2021 is summarised in the following table:

Quarter to 30 June 2021				
	Performance			
Value as		<b>Fund for</b>	<b>Benchmark</b>	<b>Relative to</b>
at 30 June		quarter	for quarter	<b>Benchmark</b>
£m		%	%	%
733.0	Brunel (Passive Gl Eq)	7.5	7.5	+0.0
394.5	· ·	9.3	7.8	+1.5
14.6	ASI (UK Eq)	12.4	5.6	+6.8
	Brunel (UK Eq)	5.2	5.5	-0.3
	Brunel (Small Cap Eq)	6.1	4.8	+1.3
127.7	• •	4.6	4.9	-0.3
213.4	Transition (FI)			
	Brunel (Passive Gilts)			
80.1				
78.5	Brunel (MAC)			
216.6	LaSalle/Brunel (Prop)	2.6	3.8	-1.2
1.6	SWRVF	0.0	0.0	+0.0
77.7	Neuberger Berman	10.9	0.0	+10.9
1.0	Brunel (Private Eq)	-1.5	0.0	-1.5
0.8	Brunel (holding in Co)			
88.5	Cash	0.0	0.0	+0.0
2,767.3	Whole Fund	5.9	5.1	+0.8

- The fund, as a whole, outperformed its benchmark during the quarter. The level of absolute return was strongly positive.
- Outperformance was caused by a positive from asset allocation, being underweight fixed income and property. Overall stock selection by managers was also positive.

### **Whole Fund Performance Vs Benchmark**

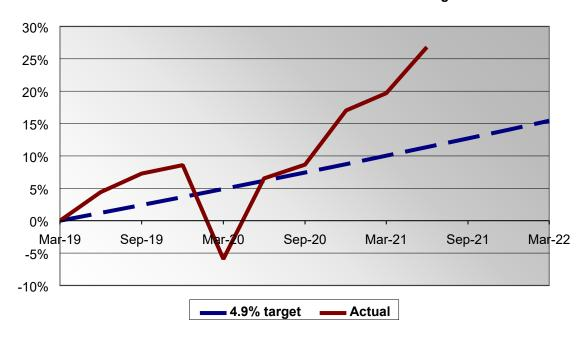


13.4 The table below shows annualised performance over a range of time periods:

	Fund % p.a.	Benchmark % p.a.	Relative to Benchmark % p.a.
1 year	19.0	16.7	+2.3
3 years	8.3	7.6	+0.7
5 years	10.2	9.2	+1.0
10 years	9.2	8.8	+0.4

At the June 2020 committee meeting the committee adopted an absolute return target of 4.9% for the fund as this is consistent with the fund becoming fully funded within the timescales indicated by the actuary as part of the 2019 valuation. Progress against this target for the 2019 to 2022 actuarial cycle is shown in the graph below.

Performance of Fund Vs. 4.9% absolute return target

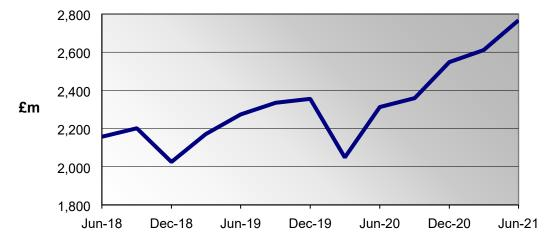


13.6 The movement in the value of the fund over the quarter is summarised in the table below.

	Value as at	31 Dec	Value as at	31 Mar	Strategic Weighting
	£m	%	£m	%	%
In-House (Global Eq)	0.4	0	0.0	0	0
Brunel (Passive GI Eq)	681.9	26	733.0	26	25
Brunel (GHA Eq)	360.9	14	394.5	14	10
ASI (UK Eq)	13.0	1	14.6	1	0
Brunel (UK Eq)	450.5	17	473.8	17	20
Brunel (Small Cap Eq)	185.0	7	196.3	7	5
Brunel (EM Eq)	122.1	5	127.7	5	5
ASI (FI)	401.8	15	0.0	0	0
Transition (FI)	0.0	0	213.4	8	0
Brunel (Passive Gilts)	0.0	0	69.2	2	4
Brunel (Passive I-L)	0.0	0	80.1	3	4
Brunel (Corp bonds)	0.0	0	0.0	0	8
Brunel (MAC)	0.0	0	78.5	3	3
Brunel/LaSalle (Prop)	210.1	8	216.6	8	10
SWRVF	1.6	0	1.6	0	0
Neuberger Berman	69.4	3	77.7	3	0
Brunel (Private Eq)	0.6	0	1.0	0	5
Brunel (holding in Co)	0.8		0.8	0	
Cash	112.7	4	88.5	3	1
Whole Fund	2,610.8	100	2,767.3	100	100

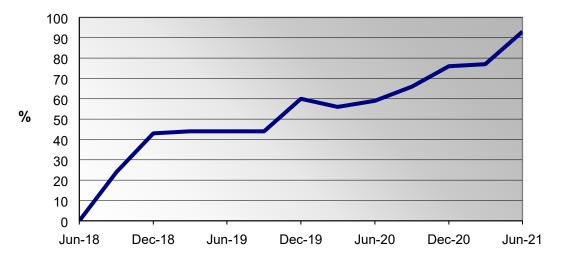
- During the quarter the following movements of cash between funds took place:
  - £0.4m was withdrawn from the in-house passive fund to fully wind this up.
  - £227m was withdrawn from the ASI fixed income portfolio.
  - £25.3m of cash was provided to the fixed income transition.
  - £67m was provided to the Brunel passive Gilts portfolio.
  - £81m was provided to the Brunel passive Index-Linked Gilts portfolio.
  - £79m was provided to the Brunel Multi Asset Credit (MAC) portfolio.
  - £0.6m was withdrawn from the property fund.
  - £0.5m was provided to the Neuberger Berman's Private equity mandate.
  - £0.5m was added to the Brunel private equity fund as the underlying investments started to drawdown on commitments.
- 13.8 The change in the value of the investment fund over the last three years can be seen in the graph below.

### Change of Value of the Fund



	Value as at 31 Dec		Value as at 31 Mar	
	£m	%	£m	%
Pooled assets	2,011.1	77	2,584.1	93
Retained assets	599.7	23	183.2	7
Whole Fund	2,610.8	100	2,767.3	100

% of Fund managed within Brunel Pool



13.10 The Fund's Actuary, Barnett Waddingham, have provided the following update.

"The results of our assessment indicate that:

- The current projection of the smoothed funding level as at 30 June 2021 is 86.6% and the average required employer contribution would be 29.7% of payroll assuming the deficit is to be paid by 2039.
- This compares with the reported (smoothed) funding level of 85.7% and average required employer contribution of 24.3% of payroll at the 2019 funding valuation.

It should be borne in mind that the nature of the calculations is approximate and so the results are only indicative of the underlying position."

### **Estimated Funding Level**

